BRAND SUCCESS PLATFORM



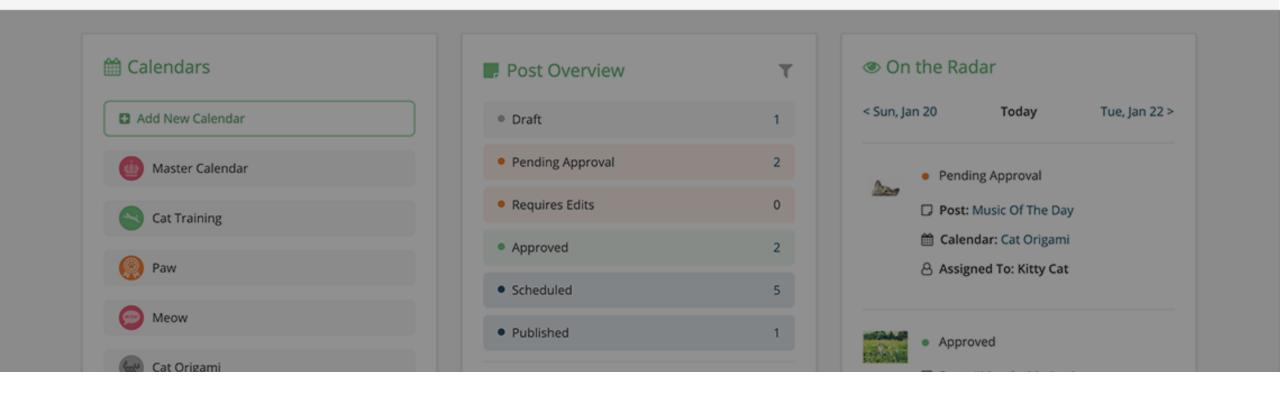




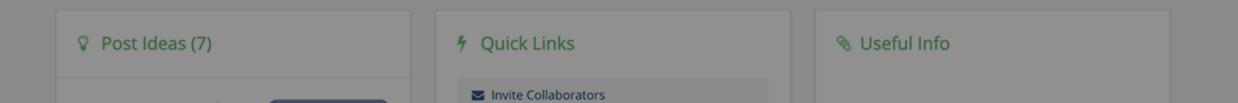




× Your trial is expiring on January 24, 2019. Please subscribe now to prevent the calendars you own from switching to view-only mode. You won't be charged until the end of your trial period.



You can subscribe to Loomly at any time: you won't be charged until the end of your 15-day free trial.



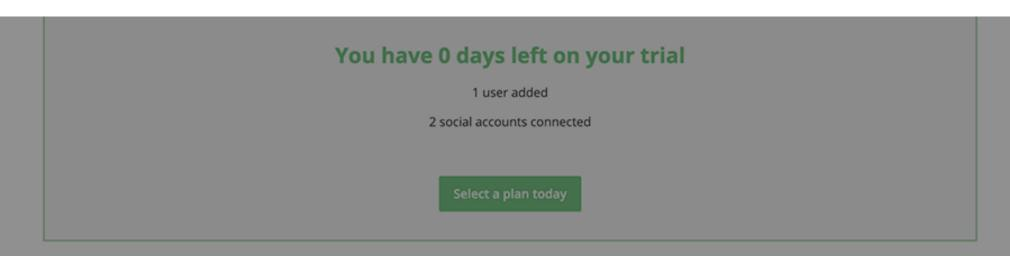




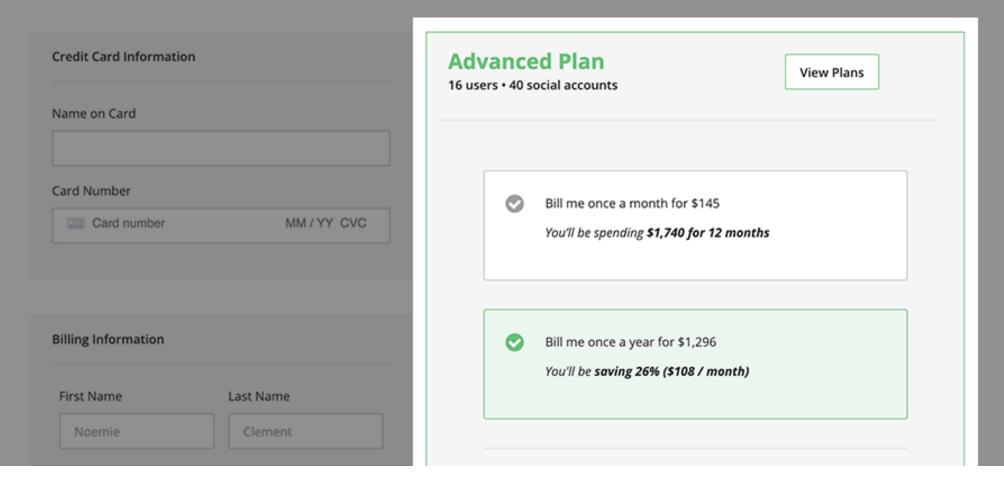


Subscribe to Plan

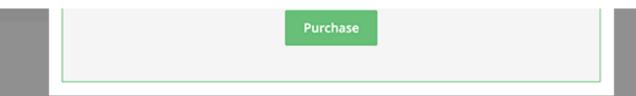
First, visit the Billing tab of your Account, where you will be able to select your plan.

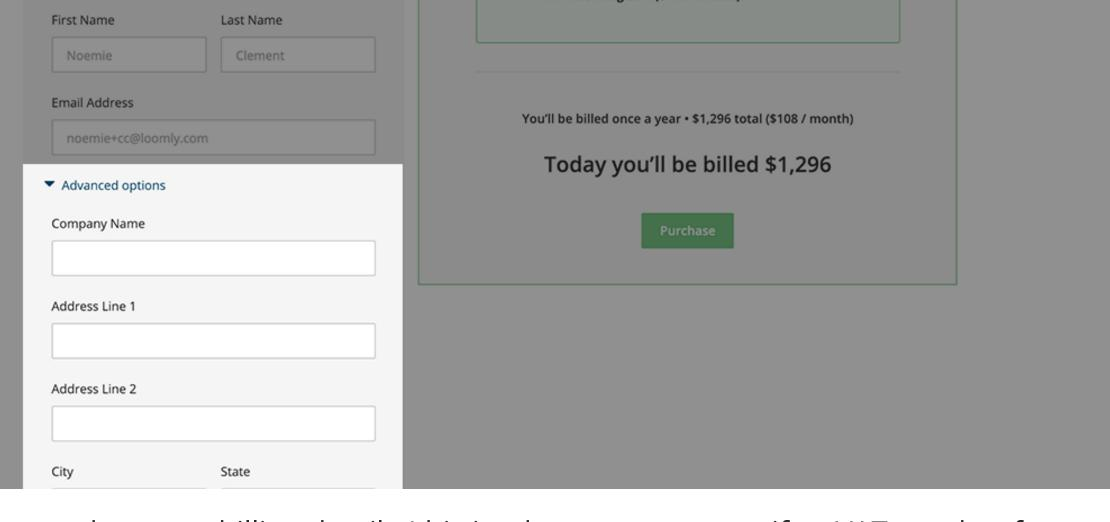


	Base	best value tandard	Advanced	Premium	Enterprise
	Select Plan	Select Plan	Select Plan	Select Plan	Contact Us
Monthly Price billed yearly in USD	\$20 /mo \$240 total a year	\$54 /mo \$648 total a year	\$108 /mo \$1,296 total a year	\$228 /mo \$2,736 total a year	Contact Us



Then, choose your preferred billing option: monthly (no contract) or yearly (save 25% versus monthly).



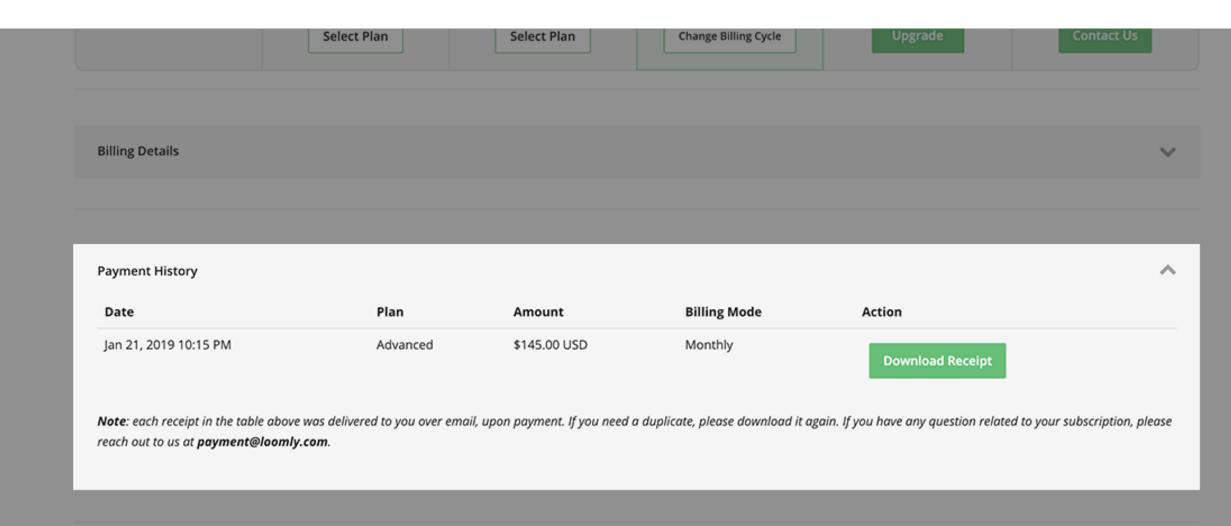


You can update your billing details (this is where you can specify a VAT number for instance) and enter your credit card information.



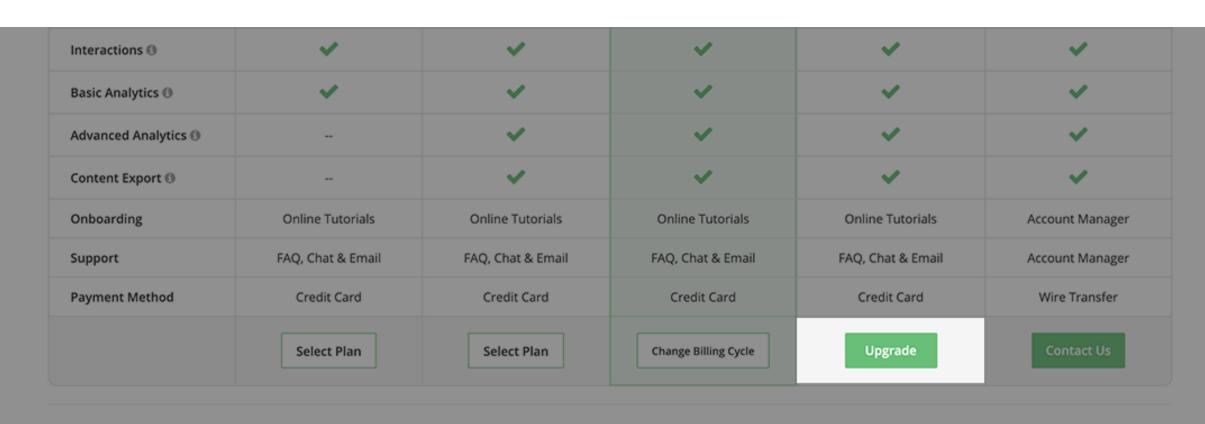
Advanced Analytics		~	~	~	~	
Content Export ①		~	~	~	~	
Onboarding	Online Tutorials	Online Tutorials	Online Tutorials	Online Tutorials	Account Manager	

You will receive a confirmation email upon each successful payment, including a PDF receipt. You can also download a copy of each receipt from your "Payment History" section.



Post Preview	~	>	~	~	~	
Approval Workflow	~	~	~	~	~	
Automated Publishing	y	y	<u> </u>	√	y	

You can upgrade your plan at any time, once again from the Billing tab of your Account.



V

Billing Details



Thanks for watching this tutorial! You should be ready to subscribe to Loomly now!